## Welcome

PLEASE COME IN AND SPEND SOME TIME WRITING DOWN WHAT YOU ALREADY KNOW ABOUT COMPETENCIES, COMPETENCY-BASED TRAINING AND ASSESSMENT

### From Chaos to Competency

### Standardizing Training

**Amber Barnett-** Colorado Outward Bound School

abarnett@cobs.org

Julia Makowski- Hurricane Island Outward Bound School

jmakowski@hiobs.org

# What is Competency?

 "POSSESSION OF SUFFICIENT KNOWLEDGE OR SKILL"

MERRIAM WEBSTER DICTIONARY

 "THE ABILITY TO DO SOMETHING SUCCESSFULLY OR EFFICIENTLY"

OXFORD DICTIONARY

## Creating Competencies

#### There are two elements to creating competencies:

- 1) The competency itself
- 2) Knowledge and performance objectives

## Creating Competencies



#### **EXAMPLE:**

The competency itself
 Able to clean a cat without getting clawed

2) Knowledge and performance objectives

Uses soap and warm water

Holds the cat with two hands

Takes less than 5 minutes to clean the cat

Speaks softly and offers calming words of encouragement

These need to be Measurable and Observable

https://www.catster.com/lifestyle/health-care-grooming-tips-how-to-give-a-cat-a-bath-should-not

#### From the outside world

Core Competencies For Managers	Competency Description	Performance Statement Examples
Attention to Detail	Diligently attends to details and pursues quality in accomplishing tasks.	<ul> <li>Performs tasks with care; is thorough. Makes few if any errors.</li> <li>Checks work to ensure accuracy and completeness.</li> <li>Compares observations or finished work to what is expected in order to find and correct inconsistencies.</li> <li>Remains aware and takes care of details that are easy to overlook or dismiss as insignificant.</li> </ul>
Business Alignment	Aligns the direction, products, services, and performance of a business line with the rest of the organization.	<ul> <li>Seeks to understand other programs in the department, including their services, deliverables, and measures.</li> <li>Integrates executive direction into every decision and consultation.</li> <li>Advocates for and positively represents other programs and services when working with customers and stakeholders.</li> </ul>

#### From us

#### **Technical Skills**

Identify and manage risk in a mountaineering environment

#### **Facilitation Skills**

Able to present information engagingly and accurately, as part of a progression, with focus on the learner's experience.

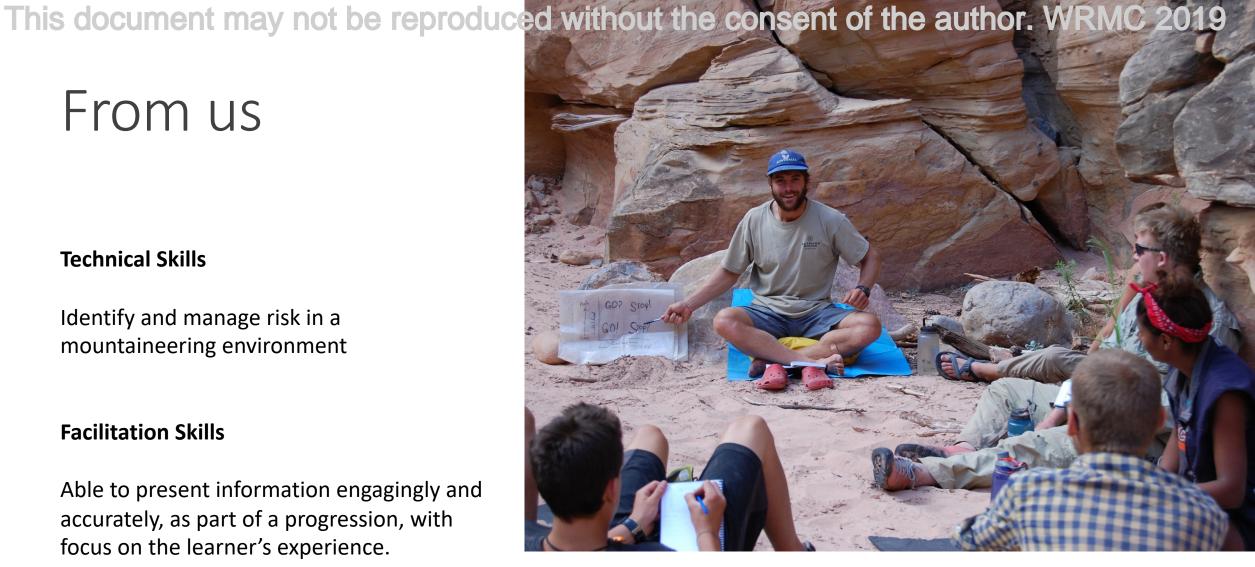


Photo by Ren Ledford

#### This document may not be repr

# Identify and mange risk in a mountaineering environment

#### Identify and manage risk in a mountaineering environment

This competency outlines the skills and knowledge to effectively assess risk using the STOP and PLAN assessment tool and understand pertinent policies as they relate to mountain activities. This competency is a building block from Alpine Backpacking and ensures trainees know and practice risk management, specifically in a more technical terrain.

#### **Topics**

- a. Effectively implement quality Guides Meetings
- i. Identify subjective and objective hazards present for the given activities
- Understand all pertinent Policies and Procedures regarding mountaineering activities
- b. Understand the subjective factors that affect how students are managed in technical terrain
- Assess and select appropriate terrain for travel methods, students, outcomes, and conditions
- d. Demonstrate leading a group on scree, talus, steep grass, and 3<sup>rd</sup>-5<sup>th</sup> class terrain
  - i. Identify and implement appropriate management strategies for terrain
  - ii. Understand instructor positioning while traveling on 3<sup>rd</sup>-5<sup>th</sup> class terrain
  - iii. Talus school-
  - iv. Understand non-technical methods for increasing student security on 3<sup>rd</sup>-5<sup>th</sup> class terrain
- Coaching
- Spotting
- Active Spotting
- Handlines

FACILITATION SKILLS	Able to present information engagingly and accurately, as part of a progression, with focus on the learner's experience.			
	At Standard	Below Standard	No Pass	Comments
Uses the outdoor setting/classroom, recognizing opportunity, minimizing distraction				
Selects leadership style appropriate to situation				
Is able to apply OB curricula and OB Core models to framing and debriefs				
Beginning repertoire of initiatives with ability to adapt presentation and metaphor to adult populations				
Ability to work with sophisticated and challenging adult business populations. Demonstrates effective energy and enthusiasm to motivate participants. Comfortable speaking in front of large groups.				

## Why do we need to assess our staff's competencies?

We need to know that our staff have the skills to do their job and keep people safe.

We need to know what our staff know.

#### Aligning Assessment



#### Methods of Assessing

Questions: written and oral

Quizzes

Practical demonstration

**Products** 

Simulations/Scenarios

Portfolios

Assignments

Workplace documents

Third party reports


Self-assessment

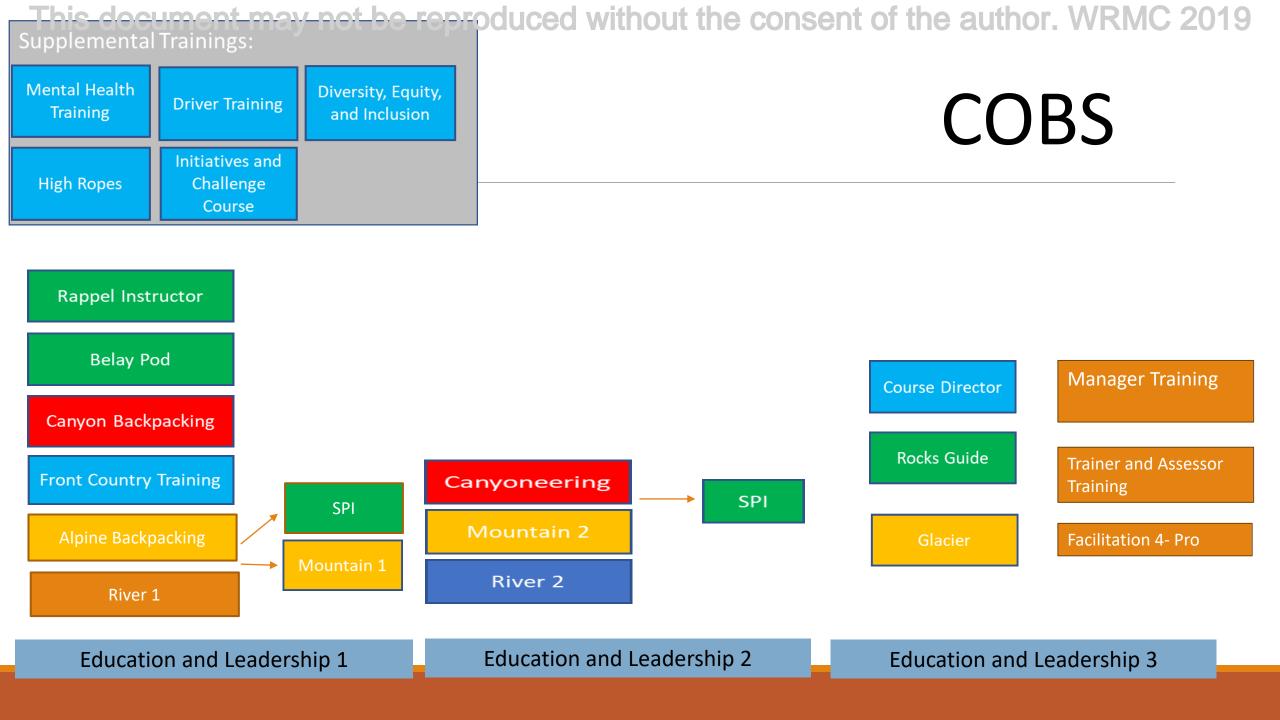
Competency	Method of Assessment
Able to teach, demonstrate, and assess in different orientations a Munter hitch with mule knot	<ul> <li>Practical demonstration- ties the knot</li> <li>Answers oral questions- articulates when to use the knot and can describe how to visually check that the knot is correct</li> <li>Quizzes- identifies knots based on photographs</li> </ul>
Understands behavioral expectations and can intervene and address issues	<ul> <li>Simulations- participates in a staged simulation that requires intervention</li> <li>Assignment- reads handbook on intervention strategies and answers assigned questions</li> </ul>

## This document may not be reproduced without the consent of the author. WRMC 2019 Training Assessors

Description:	This Training is designed to support Trainers to further their skills and abilities to assess staff on trainings. They will explore what makes a fair and reliable assessment and how to create a safe assessment environment including various ways to assess trainees to meet their needs.
Duration:	1 Day
Curriculum Competencies:	<ol> <li>Apply the core principles of assessment</li> <li>Conduct fair and reliable assessments</li> <li>Use a variety of assessment methods to assess for competence</li> <li>Effectively question staff to check for competence</li> </ol>
Desired Outcomes:	<ol> <li>Trainees can employ various assessment methods to gather the evidence needed</li> <li>Trainees can conduct fair and reliable assessments</li> <li>Trainees can ask questions that meet the needs of the assessments</li> </ol>

Implement Training





	Second & Third Year	Senior Staff	
HIOBS	Staff	(4+ years)	
<b>Technical Skills Credit</b>	4	2	
Teaching Skills Credit	4	2	
Gen Ed/HR Credit	2	2	
TOTAL	10	6	

#### **Technical Skills**

- Rocks Skills
- Rocks 1
- Rocks/RopesRefresher
- Whitewater Skills
- Swiftwater rescue
- Sailing Skills
- Ropes Course Monitor

#### **Teaching Skills**

- StudentManagement Skills
- InstructorDevelopmentTraining
- Leadership Models
- Semester Training
- Equity, Inclusion and Diversity seminar
- Facilitating an OBP Program

#### Gen Ed/HR

- All Staff Training
- New Land
- New Sea

#### **Technical Skills**

- Rocks Skills
- Rocks 1
- Swiftwater rescue
- Sailing Skills
- Ropes CourseMonitor

#### **Teaching Skills**

- InstructorDevelopmentTraining
- Facilitating an OBPProgram

#### Gen Ed/HR

- New Land
- New Sea

This document may not be reproduced without the consent of the author. WRMC 2019 Set the Fundamentals Create a Structure Analyze and or Framework for Review Implementation Create Implement Competency Training Objectives Align Competencies to Assessments



# Learning and Outcomes

This document may not be reproduced without the consent of the author. WRMC 2019 Where to from here? Set the Fundamentals Create a Structure or Analyze and Framework for Review Implementation Create Implement Competency Training Objectives Align Competencies to Assessments



## What does this mean for you?

#### Questions

"Companies should do a better job to develop the skill set of the people they are putting responsibility on" - Darly Brister

