





10 STEPS TO BETTER RISK MANAGEMENT GUIDE & PRESENTATION WRMC Website

(OR PROVIDE AN EMAIL)





WELCOME REVIEWERS TO WILDERNESS (MIS) ADVENTURES!*

(*THIS PROGRAM IS FICTIONAL AND ANY RESEMBLANCE TO ANY ACTUAL OUTDOOR PROGRAM IS PURELY COINCIDENTAL.)



RISK MANAGEMENT REVIEW

WHAT IS INVOLVED IN A MORE **THOROUGH REVIEW?**



POTENTIAL COMPONENTS

- Interviews
- Documentation review
- Vehicle inspection
- Equipment inspection
- Facility inspection
- Activity site inspection
- Field observations
- Incident report review

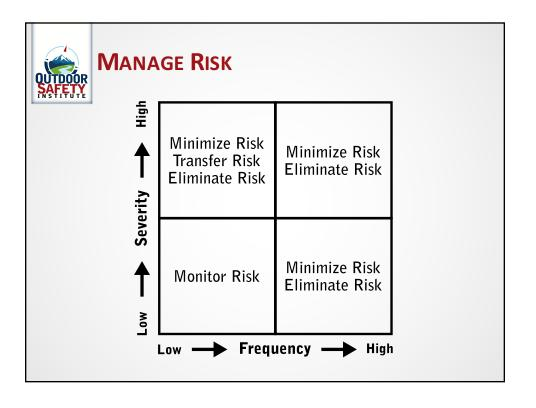
- Insurance coverage review
- · Review of employee files
- Review of student files
- Website review
- Marketing material review
- "Secret shoppers"*
- Crisis response scenario*
- Equipment/facility testing*

^{*} Uncommon components












REVIEW TIPS

- Define review process
- Identify review's scope
 - what is included
 - what isn't included
- Be prepared to address recommendations
 - ideally in a timely manner
- Have a written agreement/contract
- Ensure all parties are properly insured
- Picking reviewer or reviewers




10 Steps to Better Risk Management











10 Steps to Better Risk Management - WRMC


Alex Kosseff & Andy Leider

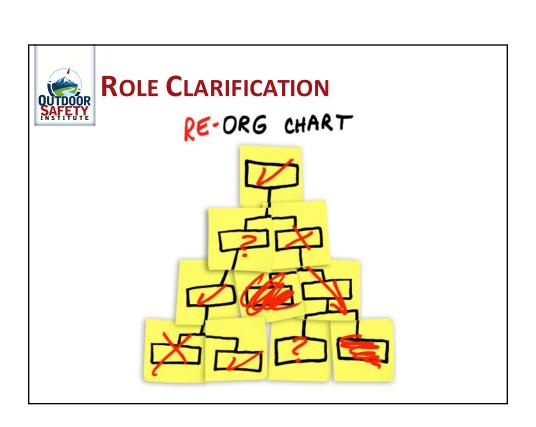






















UTILIZING THE 10 STEPS

- 1. Prioritize relevant steps
- Low \to Severity \to
- 2. Establish a timeframe!
- 3. Utilize written guide & resources
- 4. Ask for help



5. Don't stop—stay engaged in RM! (important stuff, but not comprehensive)













RISK MANAGEMENT RESOURCES

- Wilderness Risk Management Conference
 - WRMC Website
- outdoored.com
- outdoorsafetyinstitute.com
- OSI's Outdoor Safety Newsletter
- People you met at this conference



RISK MANAGEMENT RESOURCES



- Managing Risk: Systems Planning for Outdoor Adventure Programs (Heska & Jackson)
- Lessons Learned 1 & 2 (Ajango)
- NOLS Risk Management for Outdoor Leaders (Leemon & Schimelphenia)




 Risk Management in Outdoor & Adventure Programs (Attarian)



ACTION STEPS

- 1. Identify up to 10 steps your program can take to improve risk management fundamentals.
- 2. Establish a plan including human resources and a timeframe for addressing the risk management steps relevant to your program.
- 3. Evaluate the next steps for your program's risk management efforts such as forming a risk management team, conducting an internal or external risk management review, or enhancing leader training.



Presenters

Alex Kosseff

Founder, Outdoor Safety Institute Executive Director, AMGA alex@outdoorsafetyinstitute.com

Andrew Leider

Principal, Unfenced Senior Consultant, Outdoor Safety Institute andy@outdoorsafetyinstitute.com